LANDLORD PERFORMANCE REPORT

2022/2023

Southern Housing Group Limited

LANDLORD PERFORMANCE

April 2022 - March 2023

DATA REFRESHED: May 2023

Landlord: Southern Housing Group Limited

Landlord Homes: 29,078 Landlord Type: Housing Association

PERFORMANCE AT A GLANCE



Determinations

30



28



Findings

61



CHFOs



Maladministration Findings

38



Compensation

£21,323



Orders Made

56



aladministration Rate

63%

PERFORMANCE 2021-2022



Determinations

34



Orders Made

52



Compensation

£11,569



Maladministration Rate


42%

Maladministration Rate Comparison | Cases determined between April 2022 - March 2023

NATIONAL MALADMINISTRATION RATE: 55%

The landlord performed <u>poorly</u> when compared to similar landlords by size and type.


National Mal Rate by Landlord Size: Table 1.1 by Landlord Type: Table 1.2



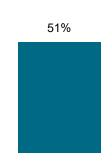
Less than 1,000 units




Between 1,000 and 10,000 units



More than 10,000 units



Housing Association



Local Authority / ALMO or TMO



Other

LANDLORD PERFORMANCE

DATA REFRESHED: May 2023

Southern Housing Group Limited

Findings Comparison | Cases determined between April 2022 - March 2023

National Performance by Landlord Size:	Table 2.1

Outcome	Less than 1,000 units	Between 1,000 and 10,000 units	More than 10,000 units	Total
Severe Maladministration	5%	2%	3%	3%
Maladministration	29%	21%	27%	26%
Service failure	19%	25%	22%	23%
Mediation	0%	1%	2%	2%
Redress	8%	12%	17%	16%
No maladministration	30%	34%	23%	25%
Outside Jurisdiction	9%	6%	5%	5%
Withdrawn	0%	0%	0%	0%

Southern Housing Group Limited					
Outcome	% Findings				
Severe Maladministration	3%				
Maladministration	25%				
Service failure	34%				
Mediation	2%				
Redress	15%				
No maladministration	20%				
Outside Jurisdiction	2%				
Withdrawn	0%				

National Performance by Landlord Type: Table 2.2

Outcome	Housing Association	Local Authority / ALMO or TMO	Other	Total
Severe Maladministration	2%	4%	6%	3%
Maladministration	24%	30%	35%	26%
Service failure	22%	24%	26%	23%
Mediation	2%	1%	3%	2%
Redress	20%	9%	3%	16%
No maladministration	25%	26%	23%	25%
Outside Jurisdiction	5%	6%	3%	6%
Withdrawn	0%	0%	0%	0%

Outcome	% Findings
Severe Maladministration	3%
Maladministration	25%
Service failure	34%
Mediation	2%
Redress	15%
No maladministration	20%
Outside Jurisdiction	2%
Withdrawn	0%

Landlord Findings by Category | Cases determined between April 2022 - March 2023 Table 2.3

Category	Severe Maladministration	Maladministration	Service failure	Mediation	Redress	No maladministration	Outside Jurisdiction	Withdrawn	Total ▼
Complaints Handling	1	5	8	0	4	0	0	0	18
Property Condition	0	2	8	1	4	2	1	0	18
Estate Management	0	5	2	0	0	2	0	0	9
Moving to a Property	0	1	0	0	1	3	0	0	5
Anti-Social Behaviour	0	1	0	0	0	3	0	0	4
Buying or selling a property		0	1	0	0	1	0	0	2
Health and Safety (inc. building safety)	1	0	1	0	0	0	0	0	2
Information and data management	0	1	0	0	0	0	0	0	1
Occupancy Rights	0	0	0	0	0	1	0	0	1
Reimbursement and Payments	0	0	1	0	0	0	0	0	1
Total	2	15	21	1	9	12	1	0	61

LANDLORD PERFORMANCE

DATA REFRESHED: May 2023

Southern Housing Group Limited

Findings by Category Comparison | Cases determined between April 2022 - March 2023

Category	# Landlord Findings	% Landlord Maladministration	% National Maladministration
Complaints Handling	18	78%	76%
Property Condition	17	59%	54%
Estate Management	9	78%	42%

National Maladministration Rate by Landlord Size: $_{\text{Table }3.2}$

Category	Less than 1,000 units	Between 1,000 and 10,000 units	More than 10,000 units	% Landlord Maladministration
Complaints Handling	96%	75%	76%	78%
Estate Management	20%	38%	43%	78%
Property Condition	48%	54%	54%	59%

National Maladministration Rate by Landlord Type: Table 3.3

Category	Housing Association	Local Authority / ALMO or TMO	Other	% Landlord Maladministration
Complaints Handling	71%	87%	100%	78%
Estate Management	42%	41%	0%	78%
Property Condition	50%	64%	63%	59%

Findings by Sub-Category | Cases Determined between April 2022 - March 2023 Table 3.4

Highlighted Service Delivery Sub-Categories only:

Sub-Category	Severe Maladministration	Maladministration	Service failure	Mediation	Redress	No maladministration	Outside Jurisdiction	Withdrawn	Total ▼
Responsive repairs – leaks / damp / mould	0	1	4	0	2	1	0	0	8
Responsive repairs - general	0	0	2	0	1	1	0	0	4
Responsive repairs – heating and hot water	0	0	2	1	0	0	0	0	3
Fire Safety	1	0	1	0	0	0	0	0	2
Noise	0	1	0	0	0	1	0	0	2
Decants (temp. or permanent)	0	0	0		1	0	0		1
Total	1	2	9	1	4	3	0	0	20

Page 3 Housing Ombudsman

LANDLORD PERFORMANCE

DATA REFRESHED: May 2023

Southern Housing Group Limited

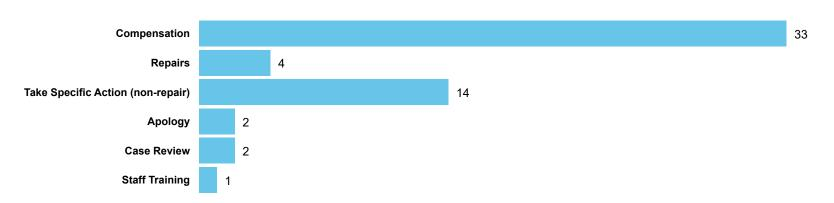
Top Sub-Categories | Cases determined between April 2022 - March 2023

Table 3.5



Orders Made by Type | Orders on cases determined between April 2022 - March 2023

Table 4.1



Order Compliance | Order target dates between April 2022 - March 2023

Order	Within 3 Months			
Complete?	Count	%		
Complied	43	100%		
Total	43	100%		

Compensation Ordered | Cases Determined between April 2022 - March 2023

Table 5.1



